Please complete the following contact information identifying the person completing this part of the Statistical Report. This will help if questions arise in interpreting the data.

Name:	Dr. Luisa Vigo-Cepeda
Title:	Professor/ Acting Director
Phone Number:	(787) 763-6199
Fax Number:	(787) 764-2311
Email Address:	luisa.vigo@upr.edu; egcti@uprrp.edu
University:	University of Puerto Rico

If questions arise in completing this part of the questionnaire, or if you have comments on its content, please contact ALISE at: Association for Library and Information Science Education (ALISE)

> 65 East Wacker Place, Suite 1900 Chicago, IL 60601-7246 USA Phone: 1 312 795 0996 Fax: 1 312 419 8950 E-mail: contact@alise.org

## T I: FACULTY

1. Type of Academic Calendar in Use in 2008 - 2009

#### 2. Full-time Faculty: Fall Term 2008

Total # of FT Faculty Total # of FT Faculty teaching



х

# of PT Faculty exacting   gege(s) only   3. Part-time Faculty: Fall Term 2008   # of PT Faculty   1   FTE PT Faculty					
degree(s) only       5         3. Part-time Faculty: Fall Term 2008 # of PT Faculty       1         FTE PT Faculty       1         FTE PT Faculty       1         4. Average % Faculty Salary Improvement for 2008-2009       5%         5. Basis on which the salaries of your school's full-time faculty increased in Academic Year 2008 - 2009:       5%         6. Basis on which the salaries of your school's full-time faculty increased in Academic Year 2008 - 2009:       0         Merit       0         Seniority       0         To achieve equity       Across the board         Other       Across the board         6. How many full-time faculty replacements were made in your schools in Academic Year 2008 - 2009?       0         Rank of the individuals replaced       0         Rank of the replacements       0         To unplice fully positions, for which funding was available in your school in Fall 2008.         0       0         To each position, please indicate rank and the reason why the position was not filled.					
# of PT Faculty 1   FTE PT Faculty   A verage % Faculty Salary Improvement for 2008-2009     5%   6. Basis on which the salaries of your school's full-time faculty increased in Academic Year 2008 - 2009:   Union contract   Merit   without regard to   Cost of living   Seniority   To achieve equity   Other   Across the board   6. How many full-time faculty replacements were made in your schools in Academic Year 2008 - 2009?   0   Rank of the individuals replaced   Rank of the replacements   0   7. Number of unfilled, full-time faculty positions, for which funding was available in your school in Fall 2008.   0			5		
FTE PT Faculty       # of credits x.083         9. Average % Faculty Salary Improvement for 2008-2009       5%         5. Basis on which the salaries of your school's full-time faculty increased in Academic Year 2008 - 2009:       1         Merit       Merit         Without regard to       Cost of living         Seniority       D         Other       Across the board         6. How many full-time faculty replacements were made in your schools in Academic Year 2008 - 2009?         0       0         Rank of the individuals replaced       0         Rank of the replacements       0         0       0         To unitiled, full-time faculty positions, for which funding was available in your school in Fall 2008.         0       To reach position, please indicate rank and the reason why the position was not filled.	3. Part-tim	ne Faculty: Fall Term	2008		
FTE PT Faculty         4. Average % Faculty Salary Improvement for 2008-2009         5%         5. Basis on which the salaries of your school's full-time faculty increased in Academic Year 2008 - 2009:         Union contract         Merit         without regard to         Cost of living         Seniority         To achieve equity         Other         Across the board         6. How many full-time faculty replacements were made in your schools in Academic Year 2008 - 2009?         0         Rank of the individuals replaced         Rank of the replacements         0         7. Number of unfilled, full-time faculty positions, for which funding was available in your school in Fall 2008.         0         For each position, please indicate rank and the reason why the position was not filled.		# of PT Faculty	14		
4. Average % Faculty Salary Improvement for 2008-2009         5%         5. Basis on which the salaries of your school's full-time faculty increased in Academic Year 2008 - 2009:         Union contract         Merit         without regard to         Cost of living         Seniority         To achieve equity         Other         Across the board         6. How many full-time faculty replacements were made in your schools in Academic Year 2008 - 2009?         0         Rank of the individuals replaced         Rank of the individuals replaced         0         Cost of unifiled, full-time faculty positions, for which funding was available in your school in Fall 2008.         0         For each position, please indicate rank and the reason why the position was not filled.				Formula used to calculate PT FTE:	# of credits x .083
5%         5. Basis on which the salaries of your school's full-time faculty increased in Academic Year 2008 - 2009:         Union contract         Merit         without regard to         Cost of living         Seniority         To achieve equity         Other         Across the board         6. How many full-time faculty replacements were made in your schools in Academic Year 2008 - 2009?         0         Rank of the individuals replaced         Rank of the replacements         0         7. Number of unfilled, full-time faculty positions, for which funding was available in your school in Fall 2008.         0         For each position, please indicate rank and the reason why the position was not filled.		FTE PT Faculty			
5%         5. Basis on which the salaries of your school's full-time faculty increased in Academic Year 2008 - 2009:         Union contract         Merit         without regard to         Cost of living         Seniority         To achieve equity         Other         Across the board         6. How many full-time faculty replacements were made in your schools in Academic Year 2008 - 2009?         0         Rank of the individuals replaced         Rank of the replacements         0         7. Number of unfilled, full-time faculty positions, for which funding was available in your school in Fall 2008.         0         For each position, please indicate rank and the reason why the position was not filled.					
5. Basis on which the salaries of your school's full-time faculty increased in Academic Year 2008 - 2009:         Union contract         Merit         without regard to         Cost of living         Seniority         To achieve equity         Other         Across the board         6. How many full-time faculty replacements were made in your schools in Academic Year 2008 - 2009?         0         Rank of the individuals replaced         Rank of the replacements         0         7. Number of unfilled, full-time faculty positions, for which funding was available in your school in Fall 2008.         0         For each position, please indicate rank and the reason why the position was not filled.	4. Average	e % Faculty Salary Im		-2009	
Union contract       Image: Contract Merit         Merit       without regard to         Cost of living       Image: Contract Contende Contract Contract Contend Contract Co			5%		
Union contract       Image: Contract Merit         Merit       without regard to         Cost of living       Image: Contract Contende Contract Contract Contend Contract Co	5 Basis o	n which the salaries a	of your school's full-	time faculty increased in Academic Year 2008	- 2009.
Merit       Merit         without regard to       Cost of living         Seniority       Environmentation         To achieve equity       Across the board         Other       Across the board         6. How many full-time faculty replacements were made in your schools in Academic Year 2008 - 2009?         0       0         Rank of the individuals replaced       0         Rank of the replacements       0         7. Number of unfilled, full-time faculty positions, for which funding was available in your school in Fall 2008.         0       0         For each position, please indicate rank and the reason why the position was not filled.	5. Du313 U				2000.
Cost of living       Seniority         To achieve equity       To achieve equity         Other       Across the board         6. How many full-time faculty replacements were made in your schools in Academic Year 2008 - 2009?         0         Rank of the individuals replaced       0         Rank of the replacements       0         7. Number of unfilled, full-time faculty positions, for which funding was available in your school in Fall 2008.         0       0         For each position, please indicate rank and the reason why the position was not filled.					
Seniority   To achieve equity   Other		without regard to			
To achieve equity Other       Across the board         6. How many full-time faculty replacements were made in your schools in Academic Year 2008 - 2009?         0         Rank of the individuals replaced Rank of the replacements       0         Rank of the replacements       0         7. Number of unfilled, full-time faculty positions, for which funding was available in your school in Fall 2008.         0         For each position, please indicate rank and the reason why the position was not filled.		Cost of living			
Other       Across the board         6. How many full-time faculty replacements were made in your schools in Academic Year 2008 - 2009?         0         Rank of the individuals replaced       0         Rank of the individuals replaced       0         Rank of the replacements       0         Rank of the replacements       0         For each position, please indicate rank and the reason why the position was not filled.		Seniority			
<ul> <li>6. How many full-time faculty replacements were made in your schools in Academic Year 2008 - 2009?</li> <li>Rank of the individuals replaced</li> <li>Rank of the replacements</li> <li>0</li> <li>7. Number of unfilled, full-time faculty positions, for which funding was available in your school in Fall 2008.</li> <li>For each position, please indicate rank and the reason why the position was not filled.</li> </ul>		To achieve equity			
0         Rank of the individuals replaced         Rank of the replacements         0         7. Number of unfilled, full-time faculty positions, for which funding was available in your school in Fall 2008.         0         For each position, please indicate rank and the reason why the position was not filled.		Other	Across the board		
0         Rank of the individuals replaced         Rank of the replacements         0         7. Number of unfilled, full-time faculty positions, for which funding was available in your school in Fall 2008.         0         For each position, please indicate rank and the reason why the position was not filled.					
Rank of the individuals replaced       0         Rank of the replacements       0         7. Number of unfilled, full-time faculty positions, for which funding was available in your school in Fall 2008.         0         For each position, please indicate rank and the reason why the position was not filled.	6. How ma	any full-time faculty r		nade in your schools in Academic Year 2008 - 2	:009?
Rank of the replacements       0         7. Number of unfilled, full-time faculty positions, for which funding was available in your school in Fall 2008.         0         For each position, please indicate rank and the reason why the position was not filled.			0		
Rank of the replacements       0         7. Number of unfilled, full-time faculty positions, for which funding was available in your school in Fall 2008.         0         For each position, please indicate rank and the reason why the position was not filled.		Depts of the individuals	rankaad	•	
7. Number of unfilled, full-time faculty positions, for which funding was available in your school in Fall 2008.					
For each position, please indicate rank and the reason why the position was not filled.		Rank of the replacente			
For each position, please indicate rank and the reason why the position was not filled.	7. Number	r of unfilled. full-time	faculty positions, for	r which funding was available in vour school ir	1 Fall 2008.
				,	
			·		
N/A		For each position,	please indicate rank	and the reason why the position was not filled.	
N/A					
				N/A	

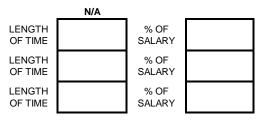
<ol><li>Were any full-time faculty pos</li></ol>	sitions lost in your s <u>chool</u>	in Academic Year	2008-2009, beca	use of reduction of funding for such salaries?
	YES	NO	x	
			te the number an	d rank of each position lost.
	NUMBER	RANK	N/A	
	NUMBER	RANK		
	NUMBER	RANK		
9. Were new faculty positions w	ith new or reallocated fur	nding created in vo	our school in Aca	demic Year 2008-2009?
,,,,,,,,,,,,,,,,,,,,,,,,,,,,,,,,,,,,,,,	YES	NO	x	
	If the answer is	yes, please indicat	te number and ra	ink of each new position.
	NUMBER	RANK	N/A	
	NUMBER	RANK		
	NUMBER	RANK		
10. What was the percentage va	25.00%			2000 :
11. How many specific individua	als on your school's facul 8	ty, excluding the d	lean or director,	received travel funds in Academic Year 2007 - 2008
12. What was the total amount o	of funding for professiona	I travel provided to \$24,057 USED	o and used by yo	our faculty in Academic Year 2007 - 2008?
	professional tra	-	eived in Academ	ic Year 2007-2008 per faculty member who received

13. How many faculty at your school received sabbatical leave, or its equivalent, during Academic Year 2007 - 2008?

0

Check here if no such leaves are granted at your institution.

Please indicate the time and percentage of salary received by each faculty member on sabbatical leave during Academic Year 2007-2008.



14(A). Support staff provided to the school in its budget or by the central administration in Fall 2008.

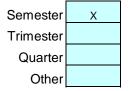
	FT	PT FTE
Administrative support	5	
Instructional support		
Research assistance		
Media services	1	
Library personnel		
Computer lab support	2	
Other		

14(B). Support staff provided in Fall 2008 through the use of student/graduate assistants who worked less than full-time.

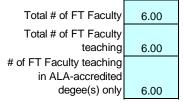
	N/A	FTE
Administrative support		
Instructional support		
Research assistance		
Media services		
Library personnel		
Computer lab support		
Other		

Please complete the following contact information identifying the person completing this part of the Statistical Report. This will help if questions arise in interpreting the data.				
Name:	Annie Velazquez Reca			
Title:	Administrative Officer			
Phone Number:	87) 763-6199			
Fax Number:	Fax Number: (787) 764-2311			
Email Address:	annie.velazquez@upr.edu			
University:	University of Puerto Rico, Rio Piedras Campus			

## 1. Type of Academic Calendar in Use in 2009 - 2010



# 2. Full-time Faculty: Fall Term 2009



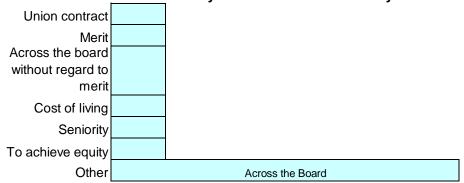
## 3. Part-time Faculty: Fall Term 2009

FTE PT Faculty

# of PT Faculty 20.00 Formula used to calculate PT FTE:

# of credits X .083

# 4. Average % Faculty Salary Improvement for 2009-2010



5. Basis on which the salaries of your school's full-time faculty increased in Academic Year 2009 - 2010:

6. How many full-time faculty replacements were made in your schools in Academic Year 2009 - 2010?

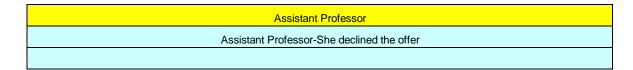
Rank of the individuals replaced	N/A
Rank of the replacements	

7. Number of unfilled, full-time faculty positions, for which funding was available in your school in Fall 2009.

2

0

For each position, please indicate rank and the reason why the position was not filled.



8. Were any full-time faculty positions lost in your school in Academic Year 2009-2010, because of reduction of funding for such

YES NO X

If the answer is yes, please indicate the number and rank of each position lost.

NUMBER		
NUMBER	RAN	
NUMBER	RAN	IK
9. Were new faculty pos	itions with new or rea	Ilocated funding created in your school in Academic Year 2009-2010?
YES	N	
	If the answer is yes, I	please indicate number and rank of each new position.
NUMBER	RAN	IK N/A
NUMBER	RAN	IK
NUMBER	RAN	IK
10. What was the percentage valu	e of faculty salary frir	nge benefits for Academic Year 2008-2009?
	21.80%	
11 How mony oppositio individua	ala an your achaol'a fu	would avaluating the dean or director, received troval funds in Academic Veer
TT. How many specific individua	is on your school's la	aculty, excluding the dean or director, received travel funds in Academic Year 2008 - 2009?
	3	
12. What was the total amount of	funding for professio	nal travel provided to and used by your faculty in Academic Year 2008 - 2009?
PROVIDED	USE	D \$11,459.00
What wa	•	t received in Academic Year 2008-2009 per faculty member who
What wa	rece	eived professional travel assistance?
What wa	•	eived professional travel assistance?
	<b>rece</b>	eived professional travel assistance?
	<b>rece</b>	eived professional travel assistance?
13. How many faculty at	rece 100 your school received 0	eived professional travel assistance?
13. How many faculty at	rece 100 your school received 0	eived professional travel assistance?

# Please indicate the time and percentage of salary received by each faculty member on sabbatical leave during Academic Year 2008-2009.

LENGTH OF TIME	N/A	% OF SALARY	N/A
LENGTH OF TIME		% OF SALARY	
LENGTH OF TIME		% OF SALARY	

14(A). Support staff provided to the school in its budget or by the central administration in Fall 2009.

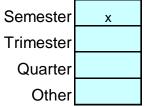
		FT	PT FTE
Administrative support		4.00	
Instruction	al support		
Research assistance			
Media services		1.00	
Library personnel			
Computer lab support		2.00	
Other			

14(B). Support staff provided in Fall 2009 through the use of student/graduate assistants who worked less than full-time.

	FT	PT FTE
Administrative support		
Instructional support	N/A	N/A
Research assistance		
Media services		
Library personnel		
Computer lab support		
Other		

Please complete the following contact information identifying the person completing this part of the Statistical Report. This will help if questions arise in interpreting the data.	
Name:	Luisa Vigo Cepeda, Ph.D.
Title:	Professor/Acting Director
Phone Number:	787-763-6199
Fax Number:	787-764-2311
Email Address:	egcti.upr@upr.edu
University:	University of Puerto Rico

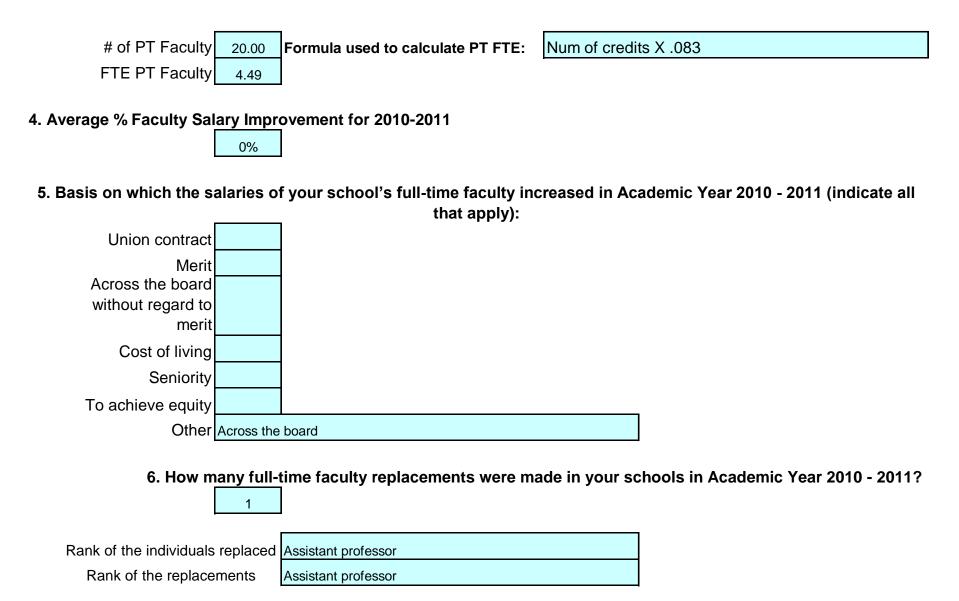
# 1. Type of Academic Calendar in Use in 2010 - 2011



# 2. Full-time Faculty: Fall Term 2010

Total # of FT Faculty6.00Total # of FT Faculty<br/>teaching6.00# of FT Faculty teaching<br/>in ALA-accredited<br/>degee(s) only6.00

# 3. Part-time Faculty: Fall Term 2010



7. Number of unfilled, full-time faculty positions, for which funding was available in your school in Fall 201



For each position, please indicate rank and the reason why the position was not filled.

N/A

8. Were any full-time faculty positions lost in your school in Academic Year 2010-2011, because of reduction of fund



	-	 
NO		

salaries?

If the answer is yes, please indicate the number and rank of each position lost.


NUMBER 212-0	12 RANK	Assistant Professor
NUMBER	RANK	
NUMBER	RANK	

9. Were new faculty positions with new or reallocated funding created in your school in Academic Year 2010-2

YES

NO x

# If the answer is yes, please indicate number and rank of each new position.



10. What was the percentage value of faculty salary fringe benefits for Academic Year 2009-2010?

21.80%

11. How many specific individuals on your school's faculty, excluding the dean or director, received travel funds in A 2009 - 2010?



\$6,000.00

12. What was the total amount of funding for professional travel provided to and used by your faculty in Academic Yea

PROVIDED

USED \$5,288.00

What was the average amount received in Academic Year 2009-2010 per faculty member who received professional travel assistance?

\$1,700.00

13. How many faculty at your school received sabbatical leave, or its equivalent, during Academic Year 2009 -

Check here if no such leaves are granted at your institution.

Please indicate the time and percentage of salary received by each faculty member on sabbatical leave during Academic Year 2009-2010.



0



14(A). Support staff provided to the school in its budget or by the central administration in Fall 2010.

	FT	PT FTE
Administrative support	4.00	
Instructional support		
Research assistance		
Media services	1.00	
Library personnel		
Computer lab support	2.00	
Other		

14(B). Support staff provided in Fall 2010 through the use of student/graduate assistants who worked less than 1

	FT	PT FTE
Administrative support	N/A	N/A
Instructional support		
Research assistance		
Media services		
Library personnel		
Computer lab support		
Other		

0.

ling for such

2011?

cademic Year

ar 2009 - 2010?

· 2010?

full-time.

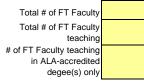
	pleting this part of the questionnaire, or if you have comments on its the Office for Accreditation at: ion
Fax: 312-280-2433	
Email: kprice@ala.org	
3. Some cells have small i	
All	questionnaires are due no later than December 1, 2011.
	owing contact information identifying the person completing this part of the vill help if questions arise in interpreting the data.
Name:	
Title:	
Phone Number:	
Fax Number:	
Email Address:	

1. Type of Academic Calendar in Use in 2011-2012



#### 2. Full-time Faculty: Fall Term 2011

University:



#### 3. Part-time Faculty: Fall Term 2011

# of PT Faculty 18.00 Formula used to calculate PT FTE: FTE PT Faculty

Num of credits x .083

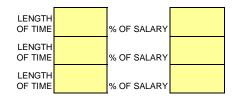
4. Average % Faculty Salary Improvement for 2011-2012

5. Basis on which the salaries of your school's full-time faculty increased in Academic Year 2011-2012 (indicate all that apply):



Other
6. How many full-time faculty replacements were made in your schools in Academic Year 2011-2012?
Rank of the individuals replaced Rank of the replacements
7. Number of unfilled, full-time faculty positions, for which funding was available in your school in Fall 2011.
For each position, please indicate rank and the reason why the position was not filled.
8. Were any full-time faculty positions lost in your school in Academic Year 2011-2012, because of reduction of funding for such
salaries? YES NO
If the answer is yes, please indicate the number and rank of each position lost.
NUMBER RANK
NUMBER RANK
9. Were new faculty positions with new or reallocated funding created in your school in Academic Year 2011-2012?
YES NO
If the answer is yes, please indicate number and rank of each new position.
NUMBER RANK
10. What was the percentage value of faculty salary fringe benefits for Academic Year 2010-2011?
11. How many specific individuals on your school's faculty, excluding the dean or director, received travel funds in Academic Year 2010-2011?
12. What was the total amount of funding for professional travel provided to and used by your faculty in Academic Year 2010-2011?
PROVIDED USED
What was the average amount received in Academic Year 2010-2011 per faculty member who received professional travel assistance?
13. How many faculty at your school received sabbatical leave, or its equivalent, during Academic Year 2010-2011?
Check here if no such leaves are granted at your institution.

Please indicate the time and percentage of salary received by each faculty member on sabbatical leave during Academic Year 2010-2011.



14(A). Support staff provided to the school in its budget or by the central administration in Fall 2011.

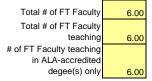
	FT	PT FTE
Administrative support		
Instructional support		
Research assistance		
Media services		
Library personnel		
Computer lab support		
Other		

14(B). Support staff provided in Fall 2011 through the use of student/graduate assistants who worked less than full-time.

	FT	PT FTE
Administrative support		
Instructional support		
Research assistance		
Media services		
Library personnel		
Computer lab support		
Other		

	pleting this part of the questionnaire, or if you have comments on its the Office for Accreditation at:
American Library Associat	ion
Office for Accreditation	
50 E. Huron Street	
Chicago, IL 60611	
Phone: 312-280-2432	
Fax: 312-280-2433	
Email: accred@ala.org	
Please note the following	g:
1. Data should be entered	in yellow cells only.
2. Grey cells are locked b	because they contain formulas.
3. Some cells have small i	red triangles in their upper right hand corner. Place the cursor over the triangle to
get a more detailed explana	ation of what should be entered in that particular cell.
All	questionnaires are due no later than December 1, 2012.
Please complete the following contact information identifying the person completing this part of the Statistical Report. This will help if questions arise in interpreting the data.	
Name:	Luisa Vigo Cepeda
Title:	Professor
Phone Number:	787-763-6199
Fax Number:	787-764-2311
Email Address:	luisa.vigo@upr.edu
University:	University of Puerto Rico

#### 2. Full-time Faculty: Fall Term 2012



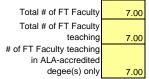
## 3. Part-time Faculty: Fall Term 2012

# of PT Faculty 9.00 Formula used to calcu FTE PT Faculty 2.16

9.00 Formula used to calculate PT FTE: Num of credits of Faculty X .083

If questions arise in completing this part of the questionnaire, or if you have comments on its content, please contact the Office for Accreditation at: American Library Association Office for Accreditation 50 E. Huron Street		
Chicago, IL 60611 Phone: 312-280-2432		
Fax: 312-280-2433 Email: accred@ala.org		
<ul> <li>Please note the following:</li> <li>1. Data should be entered in yellow cells only.</li> <li>2. Grey cells are locked because they contain formulas.</li> <li>3. Some cells have small red triangles in their upper right hand corner. Place the cursor over the triangle to get a more detailed explanation of what should be entered in that particular cell.</li> </ul>		
All questionnaires are due no later than December 2, 2013.		
Please complete the following contact information identifying the person completing this part of the Statistical Report. This will help if questions arise in interpreting the data.		
Name:	Carlos Suárez Balseiro	
Title:	Acting Director	
Phone Number:	787-764-0000 X3526	
Fax Number:	787-764-2311	
Email Address:	carlos.suarez5@upr.edu	
University:	University of Puerto Rico	

#### 2. Full-time Faculty: Fall Term 2013



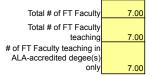
## 3. Part-time Faculty: Fall Term 2013

# of PT Faculty 3.00 Formula used to calculate PT FTE: FTE PT Faculty 0.00 0

Ater verifing the data in all three worksheets, submit the completed questionnaire as one file to accred@ala.org. The questionnaire is due no later than December 1, 2014.		
If questions arise in completing this part of the questionnaire please contact the Office for Accreditation at 312-280- 2432 or accred@ala.org.		
<ol> <li>Please note the following:</li> <li>Data should be entered in yellow cells only.</li> <li>Gray cells are locked because they contain formulas.</li> <li>Some cells have small red triangles in their upper right hand corner. Place the cursor over the triangle to get a more detailed explanation of what should be entered in that particular cell.</li> </ol>		
2014 Fall term		
Please complete the following contact information identifying the person completing this part of the Statistical Report. This will help if questions arise in interpreting the data.		
Name:	Jose Sanchez Lugo	
Title:	Director	
Phone Number:	787-763-6199	
Email Address:	jose.sanchez18@upr.edu	
University:	Puerto Rico, Rio Piedras Campus	

#### : FACULTY

#### 2. Full-time Faculty: Fall Term



#### 3. Part-time Faculty: Fall Term

# of PT Faculty 3.00 Formula used to calculate PT FTE: FTE PT Faculty 3.00

Statistical Report Questionnaire 2008