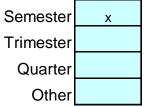
Please complete the following contact information identifying the person completing this part of the Statistical Report. This will help if questions arise in interpreting the data.		
Name:	Luisa Vigo Cepeda, Ph.D.	
Title:	Professor/Acting Director	
Phone Number:	787-763-6199	
Fax Number:	787-764-2311	
Email Address:	egcti.upr@upr.edu	
University:	University of Puerto Rico	

FACULTY

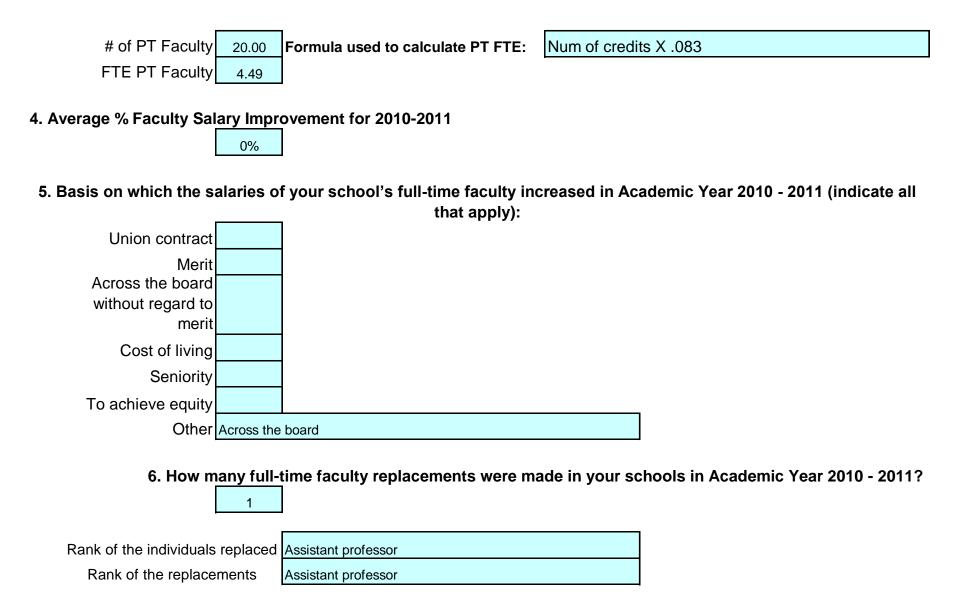
1. Type of Academic Calendar in Use in 2010 - 2011



2. Full-time Faculty: Fall Term 2010

Total # of FT Faculty6.00Total # of FT Faculty
teaching6.00# of FT Faculty teaching
in ALA-accredited
degee(s) only6.00

3. Part-time Faculty: Fall Term 2010




7. Number of unfilled, full-time faculty positions, for which funding was available in your school in Fall 201



For each position, please indicate rank and the reason why the position was not filled.

N/A

8. Were any full-time faculty positions lost in your school in Academic Year 2010-2011, because of reduction of fund



	-	
NO		

salaries?

If the answer is yes, please indicate the number and rank of each position lost.


NUMBER 212-012	RANK	Assistant Professor
NUMBER	RANK	
NUMBER	RANK	

9. Were new faculty positions with new or reallocated funding created in your school in Academic Year 2010-2

YES

NO x

If the answer is yes, please indicate number and rank of each new position.



10. What was the percentage value of faculty salary fringe benefits for Academic Year 2009-2010?

21.80%

11. How many specific individuals on your school's faculty, excluding the dean or director, received travel funds in A 2009 - 2010?



\$6,000.00

12. What was the total amount of funding for professional travel provided to and used by your faculty in Academic Yea

PROVIDED

USED \$5,288.00

What was the average amount received in Academic Year 2009-2010 per faculty member who received professional travel assistance?

\$1,700.00

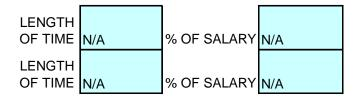
13. How many faculty at your school received sabbatical leave, or its equivalent, during Academic Year 2009 -

Check here if no such leaves are granted at your institution.

Please indicate the time and percentage of salary received by each faculty member on sabbatical leave during Academic Year 2009-2010.



0



14(A). Support staff provided to the school in its budget or by the central administration in Fall 2010.

	FT	PT FTE
Administrative support	4.00	
Instructional support		
Research assistance		
Media services	1.00	
Library personnel		
Computer lab support	2.00	
Other		

14(B). Support staff provided in Fall 2010 through the use of student/graduate assistants who worked less than 1

	FT	PT FTE
Administrative support	N/A	N/A
Instructional support		
Research assistance		
Media services		
Library personnel		
Computer lab support		
Other		

0.

ling for such

2011?

cademic Year

ar 2009 - 2010?

· 2010?

full-time.